

<text>

CATERTAP

¹/₂-inch Sink taps with 3-inch lever controls (pair)

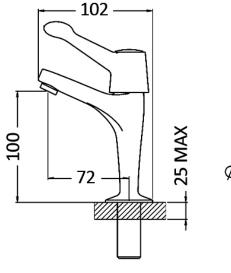
Accreditation: Kiwa KUKreg4 Accreditation: WRAS Connection(s): ½-inch Controls: 3-inch lever Controls: Lever Mount: Deck mounted Tap Type: Sink Water Feed: Single

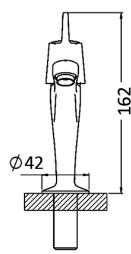
FEATURES & BENEFITS

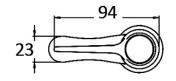
- Specially engineered for long life and service
- Recognised industry leader
- Suitable for a wide variety of applications
- Easy to service and maintain
- High quality polished chrome finish

TECHNICAL INFO

- Connection(s): ¹/₂-inch BSP threaded tail
- Worktop hole: 35mm
- Flow straightener
- 12.7 l/min tested at 0.2 bar
- Recommended dynamic water pressure range: 0.1-6 bar
- Max recommended temperature 60°C







Dimensions are in millimeters. If a Cad file is required please visit <u>www.mechline.com</u>.



MECHLINE DEVELOPMENTS LIMITED Tel: <u>+44 (0)1908 261511</u> | Email: <u>info@mechline.com</u> | Web: <u>www.mechline.com</u>

©2019 All rights reserved. All material on these pages, including and without limitation text, logos, icons, photographs and all other artwork, is copyright material of Mechline Developments Ltd, unless otherwise stated. Commercial use of this material may only be made with the express, prior, written permission of Mechline. This includes material provided by any third party, including material obtained through links to other sites from Mechline's pages or its af liates and commercial associates. Material and information included are correct at time of print. Intending buyers and users must satisfy themselves as to the suitability and safety of the products for their particular purposes and duties. Dimensions shown in mm unless otherwise stated. Product accreditation may not apply to all products in the relevant range. Please contact Mechline to con rm. Unless otherwise stated, all products carry a warranty of twelve (12) months against manufacturing defect or workmanship on parts with no inclusion for labour or site attendance.